

<u>Across</u>

Across was designed to cut through space, passing through and uniting interiors and exteriors.

With an identical indoor and outdoor material look, Across is ideal for all spaces, no holds barred, giving living room to garden, kitchen to terrace, a uniform look. Across's continuities meld residential spaces into one, cutting through them.

Precise veining and natural intersections cut across the rock decisively, making it even more solid and, at the same time, remaining faithful to the Piasentina stone the collection is inspired by.

Surfaces and sizes

≠6mm Soft 120x250 48"×100" 120x120 48"×48" 60x120 24"×48" Mosaic 1.5x1.5 30x30 12"×12"

≠12mm Nat 120x120 48"x48" 60x120 24"x48" 60x60 24"x24"



Lattea

Aurea




Nebulosa



Magmatica





<u>Argilla</u>

Terre e Acque

Argilla rediscovers the most natural expressions of the Faentinian lands, the clays, creating a chromatic range with a pastel shade, where the material becomes the main subject. The Dry grey and the Biacca Clear, modern and refined colors, recall the presence of a vein of chalk, determining a cold and rocky trend. Fog brown and Dark brown are presented in warmer tones recalling the more superficial clays. Vetiver and Marine complete the collection with reference to water, the natural compendium of the earth. The two surfaces of the collection, which interpret the same color, underline the plasticity of our raw material: the Quartz surface, material and pasty Material, is almost waxy and very soft.

Surfaces and sizes

≠6mm Material 120x120 48"x48" 60x120 24"x48" 60x60 24"x24" Large Pentagon 84x49 33"x19" Small Hexagon 18x16 7"x6" Large Hexagon 36x31 14"x12" Diamond 18x31 7"x12" Small Pentagon 17x10 7"x4" Brick 9x18 3 1/2"x7" Plate 9x30 3 1/2"x12" Small 9x9 3 1/2"x3 1/2" Mosaic 1.5x1.5 30x30 12"x12" Stripes Mosaic 15x120 6"x48"



≠12mm Material 120x120 48"x48" 60x120 24"x48" 60x60 24"x24" Large Pentagon 84x49 33"x19"





<u>Aromas</u>

Aromas wants to bring the typical Mediterranean and cozy atmosphere of terracotta floors back to contemporary and minimalist surfaces adapting them for a new home style. Large surfaces with surprising shapes that - thanks to their warm and nice colors - create an original atmosphere. The contemporary reinterpreted Terracottas are the ideal solution for floors and walls; they lend themselves to internal projects that continue outdoors, offering, for the first time, a slab format that complies with all the technical characteristics required for non-slip surfaces. In order to obtain unconventional installations with unusual effects, the range has been enriched by an innovative proposal of non-standard formats. A glossy and playful pattern adds another touch of relish to offer more decorative surfaces, in chromatic continuity, suitable for floors and walls: a precious amazing decoration.

Surfaces and sizes

≠9mm Mat | Soft | Bocciardato 120x250 48"x100" 120x120 48"x48" 60x120 24"x48" 30x30 12"x12" Origami Large Pentagon Giga Hexagon Gem Hexagom Tangram

≠21mm Bocciardato 120x120 48"x48" 60x120 24"x48"





<u>Bamboo</u>

In the year it presents its collection of terracotta colours, Gigacer emphasizes its territorial and cultural origins, seeking the collaboration of its region artisans to underline the ceramic taste typical of the Faenza famous glazed majolica. The recall to tradition can be found only in the material, leaving maximum expression of shapes and colours to the design. This is how the Bamboo collection was born, to combine the expert know-how of the Faenza ceramists together with the contemporary design that distinguishes all Gigacer's collections. Bamboo is a new range of 15x15 cm three-dimensional glazed terracotta tiles available in 20 colours ideal for wall cladding and interior design.

Surface and size

≠10mm 15x15 6"×6"







lvory



Bianco Fresco







Sabbia



Cotto





Nuvola

Lago

Intenso



Oceano

Velato



Nero



Blue Reale

Ambra





Rio Limpido

Verde Oliva

Rio Velato

Abisso Giallo Velato Senape

Gray Stone

Nuvola Intenso

vola enso

Tortora

Nero



Oceano

Limpido



Béton

Cement in architecture

Taking inspiration from the many buildings designed by Le Corbusier where he used exposed concrete, Gigacer has created Béton Gris and Béton Blanc, neutral ceramic porcelain surfaces which are reminiscent of the minimalist character of the famous Béton Brut. The range is ideal for wall and floor coverings for residential and public use and can be perfectly combined with the Le Corbusier LCS Ceramics colours.

Surfaces and sizes

≠6mm 120x250 48"×100"

≠12mm 120x120 48"x48" 60x120 24"x48"









Concept 1

All in One

Concept 1 is to conceive space with unity of form and style, using technical solutions that maintain aesthetic continuity through the environments and their multiplicity of uses, indoors, outdoors, on walls and furniture, in short: all in one.

A unique ceramic range designed for every type of application, with a variety of colours and surfaces that can always be combined in an exclusive and personal way. A resistant, eclectic porcelain stoneware in natural and homogeneous shades, with 5 colours, 5 different surfaces and 3 thicknesses.

Surfaces and sizes

≠6mm Mat | ≠6mm Levigato |≠6mm Texture Mat |≠6mm Texture Levigato 120x250 48"x100" 120x120 48"x48" 60x120 24"x48" 60x60 24"x24" 🔌 30x60 12"x24" Small Hexagon 18x16 7"x6" Large Hexagon 36x31 14"x12" Diamond 18x31 7"x12 Small Pentagon 17x10 7"x4" Brick 9x18 3 1/2"x7' Plate 9x30 3 1/2"x12" Small 9x9 3 1/2"x3 1/2"



≠12mm Bocciardato 120x120 48"x48" 60x120 24"x48" 60x60 24"x24" 30x60 12"x24" 🔗

≠24mm Bocciardato 120x120 48"x48' 60x120 24"x48" 60x60 24"x24"



Milk

Ash Stone

Land











Ink





Ink Texture Flame

Ink

Ink Texture Platinum

Ink Texture Texture Red Turqoise



<u>Concrete</u>

Design Surround

Concrete, in synergy with Made 2.0, is a flexible ceramic system at the service of living spaces. It is the most complete color / surface combination palette in neutral and natural shades: thirteen colors and four different surfaces that adapt to the different needs of living. The same color can be used from inside to outside, in floors and walls and for the creation of kitchen tops and bathroom furniture while maintaining a strong color consistency. The whole Concrete color palette corresponds to the colors Made 2.0; the White color matches the Made 2.0 White Sand.

Surfaces and sizes

≠4.8mm Mat 120x120 48"x48" 60x120 24"x48" 60x60 24"x24" 30x60 12"x24" 30x30 12"x12" 15x15 6"x6" ♦ Blend: ♦ 5x60 2"x24" 10x60 4"x24" 15x60 6"x24"

≠6mm | Mat 120x250 48"×100" 60x250 24"×100" 120x120 48"×48" 60x120 24"×48" 60x60 24"×24" 30x60 12"×24" � ≠4.8mm | ≠6mm Small hexagon 18x16 7″x6″

Large hexagon 36x31 14"x12" Diamond 18x31 7"x12" Small pentagon 17x10 7"x4" Brick 9x18 3 1/2"x7" Plate 9x30 3 1/2"x12" Small 9x9 3 1/2"x3 1/2"

Mosaic mix 1.5x1.5 30x30 12"x12" Action Mosaic 4.4x5.2 30x30 12"x12" Ice, Rope, Graphite, Grey, White Stripes Mosaic 1.5x60 6"x24" Stripes Mosaic 1.5x120 6"x48"

≠12mm | Mat 120x250 48"×100" 120x120 48"×48" 60x120 24"×48" 60x60 24"×24" 30x60 12"×24" 15x15 6"×6" Blend: 5x60 2"×24" 10x60 4"×24" 15x06 6"×24"

≠12mm | Soft 120x120 48"×48" 60x120 24"×48"



≠12mm | full body 120x250 48"x100" -White, Graphite, Grey, Rope, Mud

≠24mm 120x120 48"x48" 60x120 24"x48" 60x60 24"x24"



Notes:

Available size 120x250 rectified / unrectified through body or rectified multilayer in colours: Rope / Grey / Graphite / Mud / White.

The colours Pure and Black are available in through body ≠6 mm only in the following sizes: 120x250, 120x120, 60x120, 60x60, 30x60 Gigacer Service, Mosaic 30x30, Stripes Mosaic and all PlayOne Shapes.

Action Mosaic is available in the following colours: Ice, Rope, Grey, Graphite, White.



Concrete Signs

Concrete is an adaptable ceramics system inspired by the minimalist architecture of bare concrete surfaces. With its new Signs decoration the Concrete range is extending to include a sophisticated, stylish product. Four delicate weaves enrich the original material's aesthetic and decorative value.

Each of the four decorations has been designed to give the spaces you live in a pronounced expressive identity.

Leaves – an immersive nature-inspired decoration for gentle, delicate-effect spaces;

Buds – a light botanical motif for dreamy and welcoming atmospheres;

Cubes – a geometric pattern with a balanced mood for vintage and contemporary-inspired creations;

Essential – versatile decorations to add a touch of character to all contexts.

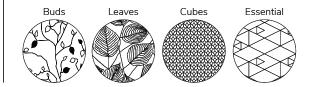
Surfaces and sizes



≠4.8mm | Mat 60x120 24"x48"

≠6mm | Mat 120x250 48"×100"

Textures







Elementa

The evolution of stone through past, present and future. The aesthetic of the new Elementa line celebrates the unpredictable beauty of nature, reinventing the signs of the past with the help of technology.

A material that evolves, forever transforming itself into something unique and inimitable, Elementa perfectly fuses the technicity and performance typical of Gigacer porcelain stoneware and the precision of researched and carefully considered digital design that perfects and enriches the product.

The elegant and enveloping material that is Elementa conveys naturalness, welcoming warmth and a sense of vrelaxation.

Surfaces and sizes

≠6mm Mat 120x250 48"×100" 120x120 48"×48"

60x120 24"x48" 60x60 24"x24" 30x60 12"x24" Chevron 63,5x11,5 25"x4,5" Small Hexagon 18x16 7"x6" Large Hexagon 36x31 14"x12" Diamond 18x31 7"x12" Mosaic 1.5x1.5 30x30 12"x12" Mosaic chevron 30x30 12"x12"

≠6mm Soft

120x250 48"×100" 120x120 48"×48" 60x120 24"×48" 60x60 24"×24" 30x60 12"×24" ∕ Chevron 63,5x11,5 25"×4,5"



≠12mm Mat 120x120 48"x48" 60x120 24"x48" 60x60 24"x24"

≠20mm Bocciardato 60x120 24"x48"



Stone



Warm Stone



Cool Stone



<u>Gatsby</u>

Style, refinement and versatility for the new "Gatsby" line. Small sparks with a vibrant and dynamic effect elegantly feature the surface, giving life to a modern and refined geometric pattern. The signs in relief on the material surface create a texture with endless stylistic and semantic values, transforming an apparently simple product into a perfect mix of decorative style, contemporary appeal and timeless elegance. The deep and diversified chromatic range generates new vibrations of shape and color, becoming a passepartout to create infinite combinations.

Surfaces and sizes

≠6mm 120x250 48"×100" 120x120 48"×48" 60x120 24"×48"





Inclusioni Classico

Inspired by the force of the nature, Inclusioni is an encounter between contemporary aesthetics and timeless elegance. In the Classico collection, new shades with a strong visual impact model and condition the surfaces. The timeless expressiveness of color meets the potential of the deep and material thickness, overflowing with perspectives and meanings: the full-body ceramic confirms its versatility, paving the way for multiple applications. Between vintage accents and classical references, Inclusioni Classico's eclectic character adapts to different styles of interior design, fitting with elegance and personality into modern and contemporary settings, to whom it lends a timeless and refined elegance.

Surfaces and sizes

≠12mm Mat | ≠12mm Levigato 120x120 48"x48" 60x120 24"x48" 60x60 24"x24"

≠12mm Mat full body | ≠12mm Levigato full body 120x250 48"x100" - Avorio, Nero, Rosso















Nero Giada



Ocra Ambra

Rosso

Terra Grigio

Nero Ne





Inclusioni Soave

Inspired by the force of the nature, Inclusioni blends the intensity of color and the poetry of shape creating endless creative possibilities. Surfaces are authentically material and refined: porcelain stoneware flakes produced under the skilful control of our laboratory technicians are deposited on the surface and incorporated; the result is a tangible and three-dimensional effect.

Surfaces and sizes

≠24mm Bocciardato 120x120 48"x48" 60x120 24"x48" 60x60 24"x24"



Bianco Perla Soave



Ecrù Soave



Tabacco Soave



Cenere Soave



Vulcano Soave





<u>Krea</u>

The material takes its form in the colour, exalting itself with natural-inspired effects such as nuances of tones and vivid colours of the earth and the rocks. This is Krea, it breathes new air, opening an extra space to the creativity with the use of the colour. Environments that are enriched with a variegated and monochromatic vibration, which plays with the material of the surface, interpreting the cement and resin effect in a new and more surprising way, while retaining all the functionality and benefits of an unglazed porcelain slab.

Krea is a dimension of harmony between an elegant minimalism and a chromatic freedom.

Nut

Surfaces and sizes

≠4.8mm 120x120 48"x48" 60x120 24"x24" 30x60 12"x24" Small hexagon 18x16 7"x6" Large hexagon 36x31 14"x12" Diamond 18x31 7"x12" Small pentagon 17x10 7"x4" Brick 9x18 3 1/2"x7" Plate 9x30 3 1/2"x12" Small 9x9 3 1/2"x3 1/2" Mosaic 1.5x1.5 30x30 12"x12" Stripes Mosaic 15x60 6"x24" Stripes Mosaic 15x120 6"x48"



≠6mm 120x250 48"x100" Blue, Orange, Green, Snow



Ground



Silver









Orange



Green



Blue

Snow

Red



<u>LCS 1</u>

Le Corbusier Ceramics Glazed porcelain stoneware, glossy, brilliant. Ideal for indoor and outdoor wall coverings.

Surfaces and sizes

≠6mm 30x120 12"x48"









Light 250

White in architecture Lightness is our inspiration.

Lightness is our inspiration.

The refined cotton weaving, the subtle transparencies and the soft mat white crystallize in the wall to achieve large, seamless solutions.

Light 250 is available in five formats, all with a single thickness of 6mm and in three surfaces: Curtain, Twill and Piquet

Surfaces and sizes

≠6mm 120x250 48"x100" 120x120 48"x48" 60x120 24"x48" 60x60 24"x24" 30x60 12"x24" �



Curtain





Piquet



<u>Light</u>

White in architecture

An innovative system of white porcelain stoneware materials centered on light and on texture: Light. It is light that transforms these five textural surfaces, enhancing their expressive variety.

Light is also the material: light, because this completely white range is composed by a thin thickness of pure white matter.

Surfaces and sizes

≠6mm 120x120 48"x48" 60x120 24"x48" 60x60 24"x24" 30x60 12"x24" 🔗 20x20 8"x8" 🔌 15x60 6"x24" 🔌 Blend 20x20 8"x8" 🔌 Blend 15x60 6"x24" 🔌 Small hexagon 18x16 7"x6" Large hexagon 36x31 14"x12" Diamond 18x31 7"x12" Small pentagon 17x10 7"x4" Brick 9x18 3 1/2"x7" Plate 9x30 3 1/2"x12" Small 9x9 3 1/2"x3 1/2" Mosaic Mix 1.5x1.5 30x30 12"x12" Stripes Mosaic 15x120 6"x48"





<u>Made 2.0</u>

Made 2.0, in sinergy with Concrete, is a flexible ceramic system used for living spaces. It is the most complete color/ surface combination palette in neutral and natural shades: eleven colours and four different surface that could be adapted to the different needs of living. The same colour could be used from the indoor to the outdoor, in floors and covering and for the creation of kitchen tops and bathroom furniture while maintaining a strong chromatic coherence. All the Made 2.0 Palette corresponds to the Concrete colours. The White Sand colour can be combined with the Concrete White.

Surfaces and sizes



≠24mm | Bocciardato 120x120 48"x48" 60x120 24"x48" 60x60 24"x24"



Notes:

All Made 2.0 levigato products are Gigacer Service.



<u>Molitor</u>

Immeuble Molitor is an apartment building designed by Le Corbusier and Pierre Jeanneret and built between 1931 and 1934. Located at the border between the city of Paris and the commune of Boulogne-Billancourt in France, it has been listed along with 16 other architectural works by Le Corbusier as a UNESCO World Heritage Site. The design was constrained by the narrow (12 m) and deep (24 m) configuration of the site and by strict zoning codes, which specified the parapet height, conformance to the existing street wall, and even the placement of the balconies and bow windows. Nevertheless, the architect's inventiveness is evident in the all-glass facades. Identical on both elevations, contemporary to Bernard Bijvoet's Maison de Verre, but Le Corbusier departed from glass-brick-only prototype by the addition of transparent openings. Externally the facades offer a contrast between solid glass bricks and transparent windows, but internally the apartments are flooded with light across the entire wall.

Surfaces and sizes

≠6mm 120x250 48"×100" 120x120 48"×48" 60x120 24"×48" 60x60 24"×24"

≠12mm 120x120 48"x48" 60x120 24"x48" 60x60 24"x24" �







Ombre Naturelle 31 32140

Ombre Naturelle Moyenne

32141

Ombre Naturelle Claire 32142



Gris 31 32011



Gris foncé 31 32010

Gris Clair 31

32013






<u>Pointillé</u>

Pointillé is a reinterpretation of the wallpaper designed by Le Corbusier for the Swiss company Salubra, the same one that started the study of the Polychromie Architecturale. Pointillé is faithful to the spirit of the Master and uses contemporary technology to reproduce the surprising effect of the wall color sought by Le Corbusier. It was 1931 when Le Corbusier created the wall covering based on a basic and extemporaneous motif: the "dot", later traced in oil on a solid colour base. This was made to prevent the effect of chromatic contrast fading away over time due to the effect of light. The combination of the colours is strictly taken from the Polychromie Architecturale.

Surfaces and sizes

≠6mm 120x250 48"×100" 60x120 24"×48"









<u>Quarry</u>

The best choice for nature.

In strict respect for the environment typical of Gigacer, Quarry reinterprets the solid power of six typically European stones in a technical way.

The first stone inspiring us is Quarzite Bianca (white quarzite), the origin of its name and colour. Common in the Alpine foothills, Arenaria (sandstone) is grey in colour shot through with white veins. Gravel Stone brings to mind Cardoso stone with quarries near this Tuscan town. Lava Stone comes from Belgium and is dark. Spain is the origin of Crema Marfil, a homogeneous beige coloured stone. Lastly Golden Stone takes its inspiration from the Solnhofen German fossil stone and is offered in the warm hues of the original material.

Surfaces and sizes

≠6mm | Mat 120x250 48"x100" 120x120 48"x48" 60x120 24"x48" 60x60 24"x24" 30x60 12"x24" �

≠12mm Mat | ≠12mm Bocciardato 120x120 48"x48" 60x120 24"x48" 60x60 24"x24" 30x60 12"x24" 30x30 12"x12" ♦



Module: 60x120 - 60x60 -30x60 - 30x30 24"x48" - 24"x24" -12"x24" 12"x12"

Mosaic Mix 3x3 30x30 12"x12"

≠24mm Mat | ≠24mm Bocciardato 120x120 48"x48" 60x120 24"x48" 60x60 24"x24"





Lava Stone

SUGGESTED LAYOUT: MODULE 2,70 Sqm 🔌

Each module, that is composed of 2 pieces of 60x120, 2 pieces of 60x60, 2 pieces of 30x60 and 2 pieces of 30x30, is packed in a single box.

Notes:

Available thickness ≠6 mm in the following colours: Quarzite Bianca / Gravel Stone / Crema Marfil / Lava Stone.



<u>Tele</u>

Creative decors

Geometries with a vintage charm and harmonious natural inspirations. A new line with an artistic spirit and extraordinary expressiveness, able to combine aesthetics and function. Thanks to the eloquence of the decorations, the new "Tele" slabs allow to create settings with a strong connotation, as unique as works of art. Eclectic and versatile, "Tele" completes and enriches the Gigacer range and can be easily combined with products with more neutral colours, paving the way for countless stylistic and compositional solutions.

Surfaces and sizes

≠4.8mm 60x120 24"x48"



Foresta



Autunno

Primavera



Fiorita







Geometrie Cielo



<u>Terra</u>

A product with essential, primitive look which conjures up nature's intrinsic characteristics, its resilience, irregularity and uniqueness. Matter dried by the sun, transformed by natural agents giving it the lived-in look telling of the passage of time and thus replete with memories and evocations.

Terra salina, with its dry, alkaline look, white with greyish hints. Terra calma, in green hues, transmitting mellow and balanced vibrations. Terra arsa, intense and sunburnt, like the Mediterranean's warm soil. Terra dolce, with its gentle, pinkish-hued look. These are the four natural, discreet hues used for the Terra colour palette. Four hazy, delicate, chromatically compatible colours which enable you to create unique and original compositions, and a decoration - Terra mista - whose dense weave is made up of overlapping bands of colour, like stratified earth bleached by the power of the elements.

Surfaces and sizes



≠6mm Mat | ≠6mm Lucidato 120x250 48"×100" 120x120 48"×48" 60x120 24"x48" 60x60 24"x24"

≠12mm Mat 120x120 48"x48" 60x120 24"x48" 60x60 24"x24"



Arsa



Dolce



Calma



Salina



Mista

Notes: Terra Mista is not available in 24"x24" / 60x60 cm size.